



# Drive with flair.

Put some flair into your driving day with the new Grand i10 5-door hatchback. You get cutting-edge style, zippy performance and impressive operating economy—everything you have ever wanted in an A-segment family car. Young car buyers will love its advanced connectivity features: an 8-in multimedia touch screen that pairs effortlessly with smartphones and a Type-C USB connector for quicker recharging. Dynamic and distinctive, the new Grand i10 is setting new standards in the small car segment.









Projection headlamps / LED Daytime Running Lights (DRL)



Glossy black radiator grille

# Design

Grand i10 gets you started on your next road adventure in bold, exciting style. Every details amplifies the driving fun factor. It sports edgy-looking 15in alloy rims, and a larger, bolder glossy black radiator grille that commands instant attention. LED-lights add a note of high-tech sophistication while the two-tone paint treatment creates a distinctively modern appearance.




LED tail lamps




15" alloy wheels

# Space

Grand i10 has a way of exceeding your expectations. The two-tone interior color scheme, the stylish use of accents, and pleasing textures make the cabin space feel more spacious and more comfortable than you would expect of an A-segment runabout.









#### Speedometer with multi-info display

Nestled between the large, dial-type speedometer and tachometer, the 2.8-in LCD offers the essentials: fuel level, coolant temperature, odometer, and gear-shift position, while the more capable 3.5-in LCD serves up distance-to-empty, outside temperature, average fuel economy, and much more.





#### 8" multimedia display

With its icons and touchscreen interface, this HD display functions like your favorite tablet. It features Bluetooth connectivity to pair with your smartphone so you can access your go-to apps at the touch of a finger.

#### Footwell lighting

A feature that is quite uncommon in the A-segment, mood lamps make a difference by offering a warm welcome every time the front doors are opened. The surprisingly spacious cabin is designed for maximum versatility with folding rear seats that prove very handy when there is over-size cargo that needs to fit into the luggage compartment. Folding the rear seats is a simple, two-step operation. Plus, the floor's low lift-over height makes the loading and unloading job much easier.







## Performance

Step on the pedal, and the Kappa powerplant responds with a satisfying surge of power that will make you smile. It features all-aluminum construction for weight-saving, a tuned air intake system to improve engine breathing, and Continuously Variable Valve Timing, all of which contribute to high fuel efficiency.

#### Kappa 1.0 MPi Gasoline




Kappa 1.2 MPi Gasoline

83 Maximum Power 11.6 Maximum Torque ps/6,000 rpm











#### 5-speed manual transmission

Unsurpassed for simplicity, economy and pure driving fun, this standard gearbox delivers buttery-smooth shifting and has a clutch pedal that is light and precise.


#### 4-speed automatic transmission

For drivers who demand maximum convenience, Hyundai offers the optional 4-speed automatic: It's reliable, quiet and efficient.

The new Grand i10 transmissions shift smoothly, efficiently and are remarkably quiet. Both manual and automatic versions are offered.

# Safety

Grand i10 keeps you safe with dual airbags that we hope you will never need. They are the depowered type that deploy much more gently to reduce the risk of injury. Anti-Locking Brakes are standard but are also available with Electronic Stability Control and Hill-start Assist Control as a bundled option. Other useful safety features like Tire Pressure Monitoring System and Parking Assist make your daily driving life much easier.



#### Rear view camera with guidelines

When backing up, the dynamic guidelines help you avoid unintended bumps, nicks, and scratches and lower your stress level when parking.

#### Dual airbag system

Airbag deployment releases tremendous energy, but Grand i10's airbags are the newest depowered type, so they're gentler but just as effective in reducing the risk of injury.

#### Tire Pressure Monitor System (TPMS)

To extend the life of your tires and achieve optimal fuel economy, TPMS will alert you when the pressure in a tire falls below the recommended minimum.



#### Anti-lock Brake System / Electronic Stability Control

By pulsing the brakes up to a dozen times per second, ABS prevents the wheels from locking up and skidding so you can retain full steering ability and directional control. ESC works with ABS using throttle and brake intervention to help prevent the loss of directional control.





#### Hill-start Assist Control (HAC)

Starting from a stop on a hill can be an anxious moment due to the fear of rolling back, but HAC ends driver anxiety by automatically holding the brakes until you press on the accelerator pedal.

#### **Rear Parking Assist System**

When maneuvering into a parking spot, bumper-mounted sensors will provide you with greater peace of mind by alerting you with a series of beeps to let you know when you're getting too close.

### Features



Projection headlamps



LED Daytime Running Lights (DRL)



Outside mirrors & repeaters



Heated side mirrors



Electric folding mirrors



Chrome-coated door handles



LED high-mounted stop lamp



Rear fog lamps





14" Steel wheel cover

15" Alloy wheel



Practical storage area



Unique propeller-style AC vents



Radio+RDS



Front / Rear four-speaker system



ISOFIX child seat anchor system



Rear AC vents



Bluetooth handsfree



Driver seat height adjuster

### **Exterior colors**



### **Interior colors**

#### Gray two-tone



Black mono-tone\_(Red pack)



Black mono-tone\_(Green pack)



### Specifications

Туре	Kappa 1.0 MPi Gasoline	Kappa 1.2 MPi Gasoline
Engine type	3-Cylinder DOHC with Dual CVVT	4-Cylinder DOHC with Dual CVVT
Displacement (cc)	998	1,197
Max. Power (ps / rpm)	66 / 5,500	83 / 6,000
Max. Torque (kg·m / rpm)	9.6 / 3,500	11.6 / 4,000
Suspension		
Front	MacPherson strut type	
Rear	Coupled Torsion Beam Axle	
Tire		
	166/70014 175/60015	

		165/70R14, 175/60R15	
Dimensions			
Head room (mm)	Front / Rear	1,010 / 985	
Leg room (mm)	Front / Rear	1,050 / 885	
Shoulder room (mm)	Front / Rear	1,326 / 1,325	

• The above values are based on internal testing results and are subject to change after validation.

• Some of the equipment illustrated or described in this catalog may not be supplied as standard equipment and may be available at extra cost.

• Hyundai Motor Company reserves the right to change specifications and equipment without prior notice.

• The color plates shown may vary slightly from the actual colors due to the limitations of the printing process.

• Please consult your dealer for full information and availability on colors and trims.



Wheel Tread\* 1,477 Overall Width 1,680



WheelBase Overall Length | Overall Height



Wheel Tread\*

1,495

Unit : mm \*Wheel tread : 14" (front and rear) - 1,489 / 1,507



Dealer stamp

**Hyundai Motor Company** http://worldwide.hyundai.com GEN. RHD 2303 ENG. WD Copyright © 2023 Hyundai Motor Company. All Rights Reserved.